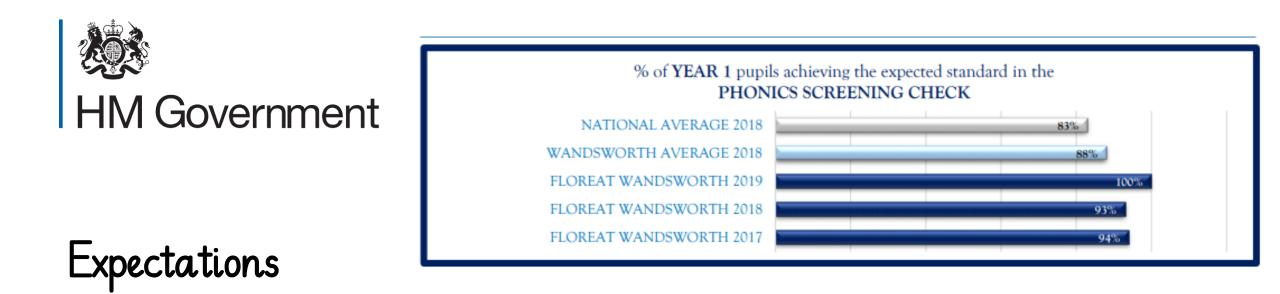


The Phonics Challenge





End of Year I – All children take the Phonics Screening Check.

End of Year 2 — All children take tests in reading and maths.

The facts...



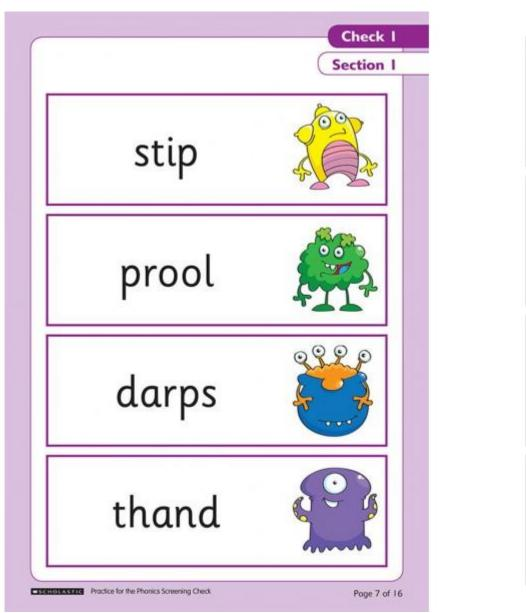
- The phonics screening check is designed to confirm whether pupils have **learnt phonic decoding to an appropriate standard**.
- The check consists of 20 real words & 20 nonsense words that pupils read aloud to the teacher.
- Most checks take around **IO minutes** for each child.
- We will report the score to the parents by the end of the Summer Term.
- The checks are informal and in a quiet and friendly environment.

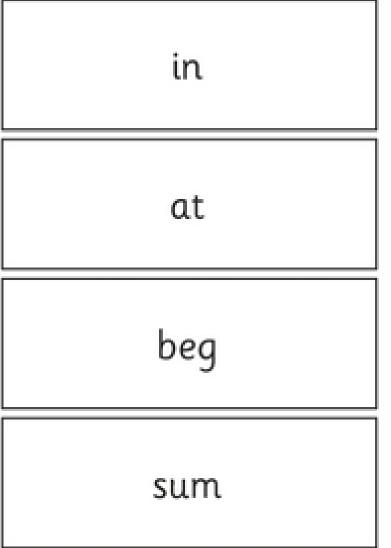
Our approach is...

Low keyStress free





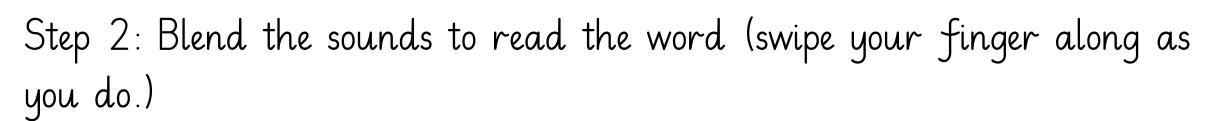




Practice sheet: Real words

How to approach each word.

Step I: Say the sounds (point to them as you say them.)









brea d

Split digraphs



Part two of the challenge contains some trickier split diagraphs. Here is how we approach these...

plane mine home gene

Polysyllabic Words



The final page of the Phonics Challenge contains a range of polysyllabic words which the children must read. At Floreat, we teach polysyllabic words in the following way...

I. Say the sounds in the first syllable.

2. Blend the sounds to read the first syllable.

3. Say the sounds in the second syllable.

4. Blend the sounds to read the second syllable.

5. Read the two syllables together to blend the whole word.

Polysyllabic Words



midnight mid / night

beenive bee / hive

star / ling starling

Example paper

https://assets.publishing.service.gov.uk/government/uploads/system/uploads/ attachment_data/file/621157/STA177753p_2017_phonics_screening_check_ pupils_materials_-_standard.pdf

Please also explore the SoundsWrite course for parents if you haven't completed this yet. https://www.udemy.com/course/help-your-child-to-readand-write/

